

PB 1

Projecting, Black Plastic Halo (1.375" diameter), Illuminated White Plastic Insert Page: 5

Pushbuttons QuickView



Universal Series



PB₂

Flush, Black Plastic Halo (1.375" diameter), Illuminated White Plastic Insert Page: 9



PB 3

Flush, Black Plastic Halo (1.375" diameter), Projecting Illuminated White Plastic Insert California Code Compliant Page: 10



PB 4

Projecting Black Halo (1.375" square), Illuminated White Plastic Insert Page: 11



PB 5

Flush, Black Plastic Halo (1.375" square), Illuminated White Plastic Insert Page: 12



PB 6

Flush, Black Plastic Halo (1.375" square), Projecting Illuminated White Plastic Insert California Code Compliant Page: 13

Decorator Series



PB 7

Flush, Black Plastic Halo, Illuminated Flush White Plastic Insert Page: 14



PB 8

Flush, Black Plastic Halo, Illuminated Projecting White Plastic Insert California Code Compliant Page: 15

Security Series



PB 11

Convex, Metal (1.375" diameter), Stainless Steel or Muntz Metal, Red Illuminated Jewel Page: 16



PB 12

Convex, Metal (1.375" diameter), Stainless Steel or Muntz, Non Illuminated Page: 16



PB 13

Projecting, Metal (1.375" diameter) Illuminated Red Center Jewel, Stainless Steel or Muntz Metal, California Code Compliant Page: 17



PB 14

Projecting, Metal (1.375" diameter) Non -Illuminated, Stainless Steel or Muntz, California Code Compliant Page: 17



PB 15

Projecting, Metal (1.375" diameter) Engraved Cut Through Epoxy Filled or Surface Engraved Paint Filled, Stainless Steel or Muntz Metal, Illuminated Character, California Code Compliant Page: 18



PB 16

Projecting, Metal (1.250" square) Red Illuminated Jewel, Stainless Steel or Muntz Metal, California Code Compliant Page: 19



PB 17

Projecting, Metal (1.250" square) Non Illuminated, Stainless Steel or Muntz Metal, California Code Compliant Page: 19



PB 18

Projecting, Metal (1.250" square) Engraved Cut Through Epoxy Filled or Surface Engraved Paint Filled, Stainless Steel or Muntz Metal, Illuminated Character, California Code Compliant Page: 20



PB 19

Projecting, Concave, Formed Round (1.375" diameter) Stainless Steel or Muntz Metal, Red Illuminated Jewel Page: 21



PB 20

Projecting, Concave, Formed Round (1.375" diameter) Stainless Steel or Muntz Metal, Non-Illuminated Page: 21



PB 38

Convex, Formed Round (1.375" diameter) Stainless Steel or Muntz Metal, Red Illuminated Jewel, Metalized Flush Halo Page: 32



Pushbuttons QuickView

INNOVATION INDUSTRIES INC

Premier Series




Projecting, Metalized Chrome or Brass Plastic Illuminated halo (1.375" diameter), Illuminated Metalized Plastic Insert Page: 22



Projecting, Metalized Chrome or Brass Plastic Illuminated halo (1.375" square), Illuminated Metalized Plastic Insert Page: 23



PB 31
1.375" Diameter, Round, Illuminated, Flush Metalized Illuminated Halo & Projecting, Chrome or Brass Metalized Plastic Insert, California Code Compliant
Page: 28



PB 32
1.375" Square, Illuminated, Flush,
Ckrome or Brass, Metalized Illuminated
Halo & Projecting Metalized Plastic
Insert, California Code Compliant
Page: 29



PB 33 1.375" Diameter, Flush, Round, Illuminated, Chrome or Brass Metalized Halo & Insert Page: 28




PB 34

1.375" Square, Flush, Illuminated,
Chrome or Brass, Metalized Halo
& Insert
Page: 29



PB 44
1.375" Diameter, Flush, Round, Illuminated
with Center Hole, Chrome or Brass Metalized Halo & Insent
Page 36

Bruiser Series



PB 23

Round (1.312" diameter), Stainless Steel or Muntz Metal, Illuminated Red Center Jewel, Counter-bored Stop

Page: 24



PB 24

Round (1.312" diameter),
Stainless Steel or Muntz Metal,
Non-Illuminated, Counter-bored
Stop
Page: 24



PB 25

Domed, Round (1.312" diameter),
Stainless Steel or Muntz Metal, Illuminated, Counter-bored Stop
Page: 25



PB 26

Domed, Round (1.312" diameter), Stainless Steel or Muntz
Metal, Non-Illuminated,
Counter-bored Stop
Page: 25



PB 27
1.312" Diameter Projecting Stainless
Steel or Muntz Metal, Illuminated Red
Center Jewel, Counter-bored Stop,
California Code Compliant
Page: 26



PB 28
1.312" Diameter Projecting
Stainless Steel or Muntz Metal, NonIlluminated, Counter-bored Stop,
California Code Compliant
Page: 26



PB 43

Projecting, Round, (1.000" diameter),
Stainless Steel or Muntz, Illuminated
Red Center Jewel, Counter Bored Stop,
California Code Compliant
Page: 35



Projecting Round, Metal Sleeved Button, Red Illuminated Jewel Page: 43



Projecting Round, Metal Sleeved Button, Non-Illuminated Page: 43



PB 54
Projecting Round, Metal Sleeved
Button, Red Illuminated Jewel,
California Code Compliant
Page: 44



Projecting Round, Metal Sleeved Button, Non-Illuminated , California Code Compliant Page: 44

Pushbuttons QuickView



Prestige Series

PB 35

Projecting, Round (1.375" diameter) Stainless Steel or

Muntz Metal Pushbutton Cap,

Illuminated Clear Halo

Page: 30



PB 29

1.375" Diameter, Projecting, Round, Illuminated Plastic White Halo, Stainless Steel or Muntz Metal Pushbutton Cap Page: 27



PB 42

Flush, round, Stainless Steel or Muntz Metal Pushbutton Cap (1.000" diameter), Frosted Center Jewel Page: 34



PB 50

Flush, Metalized Halo, Illuminated Frosted Halo, Stainless Steel or Muntz Insert Page: 41



PB 30

1.375" Diameter, Projecting, Round, Illuminated Flush Plastic White Halo, Projecting Metal Pushbutton Cap, California Code Compliant Page: 27



PB 45

1.375" Diameter, Flush, Round, Convex, Stainless Steel or Muntz Metal Insert, Illuminated Halo Page: 37

PB 51

Flush, Metalized Halo, Illuminated

Frosted Halo, Stainless Steel or Muntz

Insert, California Code Compliant

Page: 42



PB 47

1.375" Diameter, Flush, Round Halo, Stainless Steel or Muntz Projecting Insert, Illuminated Halo, California Code Compliant Page: 39



PB 61

Projecting, Round (1.250" diameter), Metal, Illuminated Jewel, California Code Compliant Page: 45




PB 39

1.375" Diameter, Flush, Round, Stainless Steel or Muntz Metal Insert, Illuminated Frosted Halo & Center Jewel Page: 33



PB 48

1.375" Diameter, Flush, Square, Metalized Brass or Chrome Halo, Stainless Steel or Muntz Metal Insert, Illuminated Square Pushbutton Cap Page: 40



PB 41

Flush, round, Stainless Steel or Muntz

Metal Pushbutton Cap (1.125" diameter), Frosted Center Jewel

Page: 34

PB 49

Projecting, Square, Metalized Brass or Chrome Halo, Stainless Steel or Muntz Metal Insert, Illuminated Square Pushbutton Cap, California Code Compliant Page: 40



PB 66

1.375" Diameter, Round Metalized Flush Halo with Round Inlaid Stainless Steel or Muntz Metal Disc, Illuminated or Non Illuminated Pushbutton Cap Page: 46



PB 67

Square (1.375") Stainless Steel or Muntz Metal Disc, Thin Square Clear Illuminated Halo, California Code Compliant Page: 47



PB 68

Projecting, Square (1.375") Stainless Steel or Muntz Metal Disc, Thin Square Clear Illuminated Halo Page: 48

Pinnacle Series



PB 36

1.375" Diameter, Round, Illuminated, Flush Metalized Chrome or Brass Halo & Projecting Illuminated frosted Plastic Insert Page: 31



PB 37

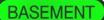
Flush, Round, Stainless Steel or Brass Metalized Halo, (1.375" diameter), Projecting Illuminated Frosted Insert, California Code Compliant Page: 31



Pushbuttons QuickView



Bar Button Series









PB 10
5" Button, Engraved Plastic
Page: 49

PB 40
5" Bruiser Button, Red Illuminated
Jewel
Page: 49

PB 56
4" Button, Engraved Plastic
Page: 49

PB 57
4" Button, Engraved Paint Filled
Metal Inlay
Page: 49



PB 59



ncourse

PB 59
5" button, Engraved Metal Inlay
Page: 49

PB 60 5" Button, Cut Through Metal Inlay Page: 49

PB 58
4" Button, Cut Through Epoxy, Filled
Metal Inlay
Page: 49

Big Button Series



PB 62
2" Big Button, Plastic, Round
Page: 50



PB 63
2" Big Button, Plastic, Square
Page: 50



PB 64
2" Big Button, Cut Through Metal Inlay
Page: 50

Nema-4 Series




PB 46
neter, Projecting, Roun

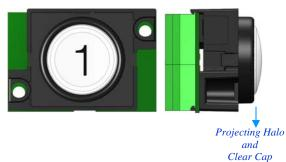
1.302" Diameter, Projecting, Round, Steel or Muntz Metal Pushbutton Cap, Illuminating Center Jewel Page: 38



Universal Series







Part Number: PB1 - H- I + (Circuit Board Type)

Circuit Board Type: Refer to Page 61, 62 & 63.

H: Pushbutton Halo. (1, 2, 3) See adjacent table.

I: Insert Character. Refer to Page 67.

